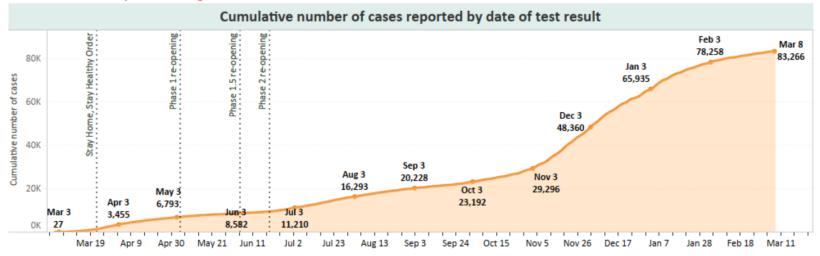
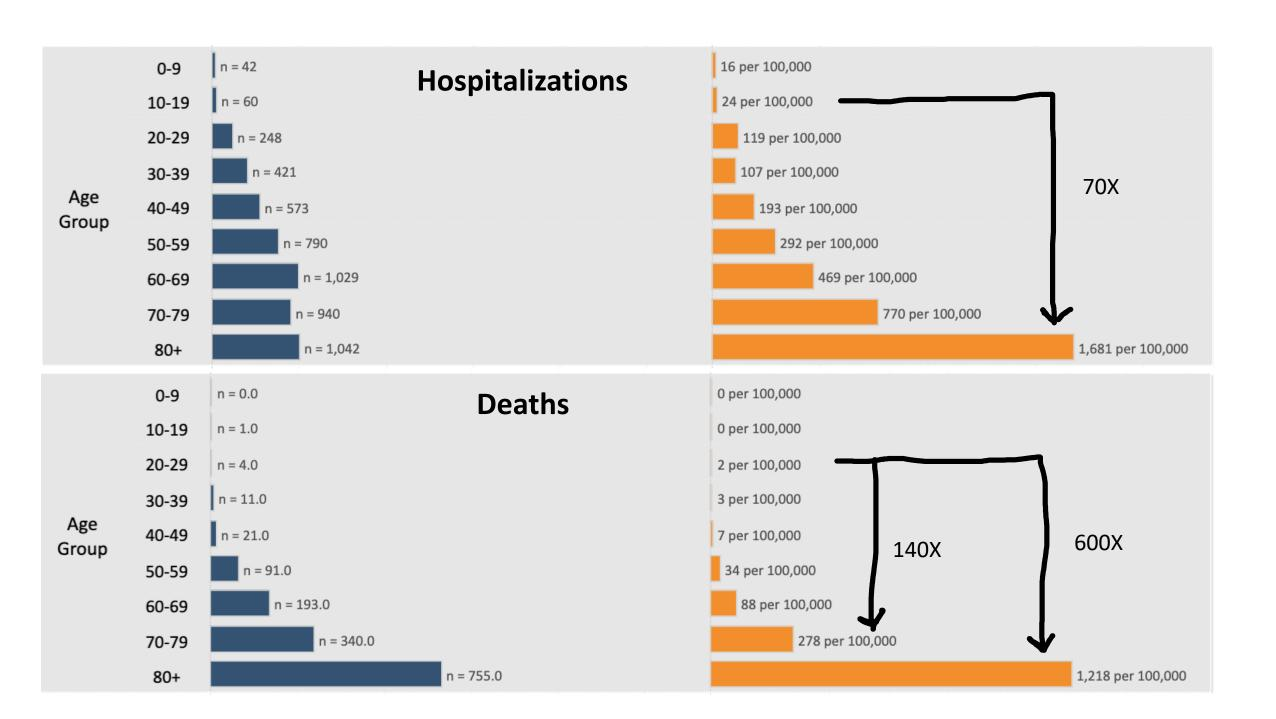
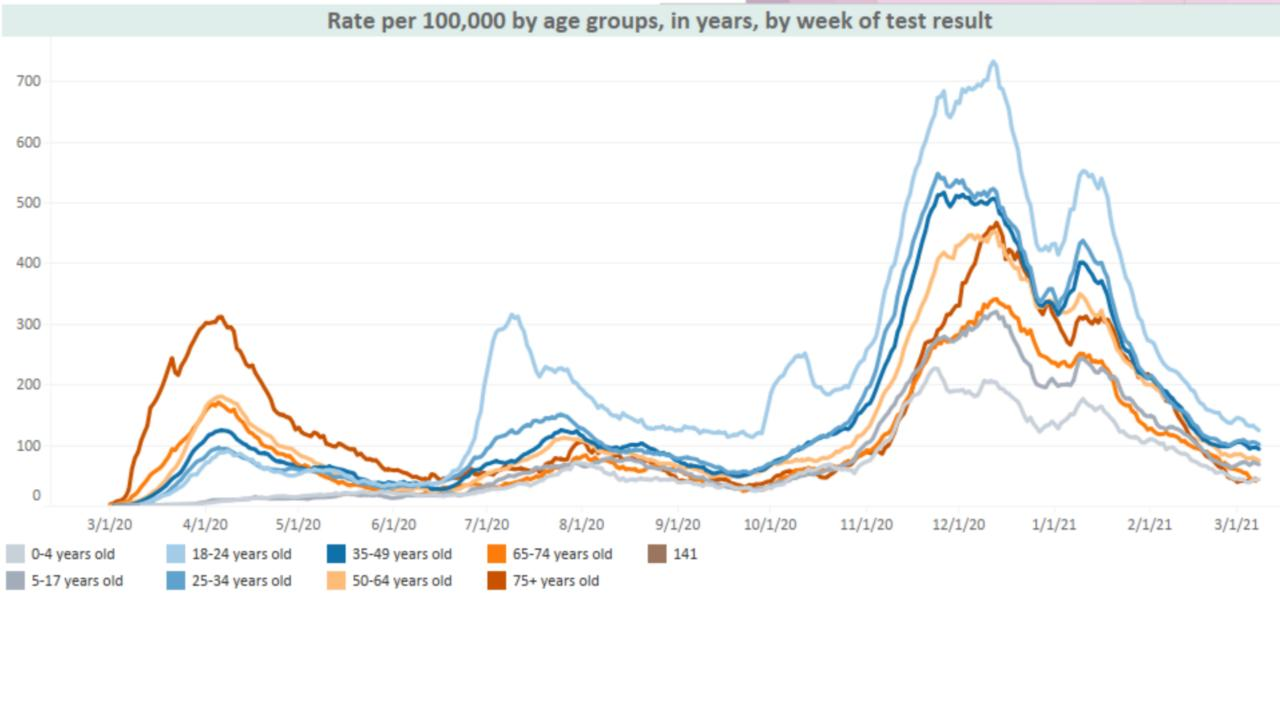


Moving average calculates the number of new cases reported, on average, for the past seven days. An increasing trend implies that the daily incidence is rising over the past week. The bar charts show the number of cases reported on that single date.

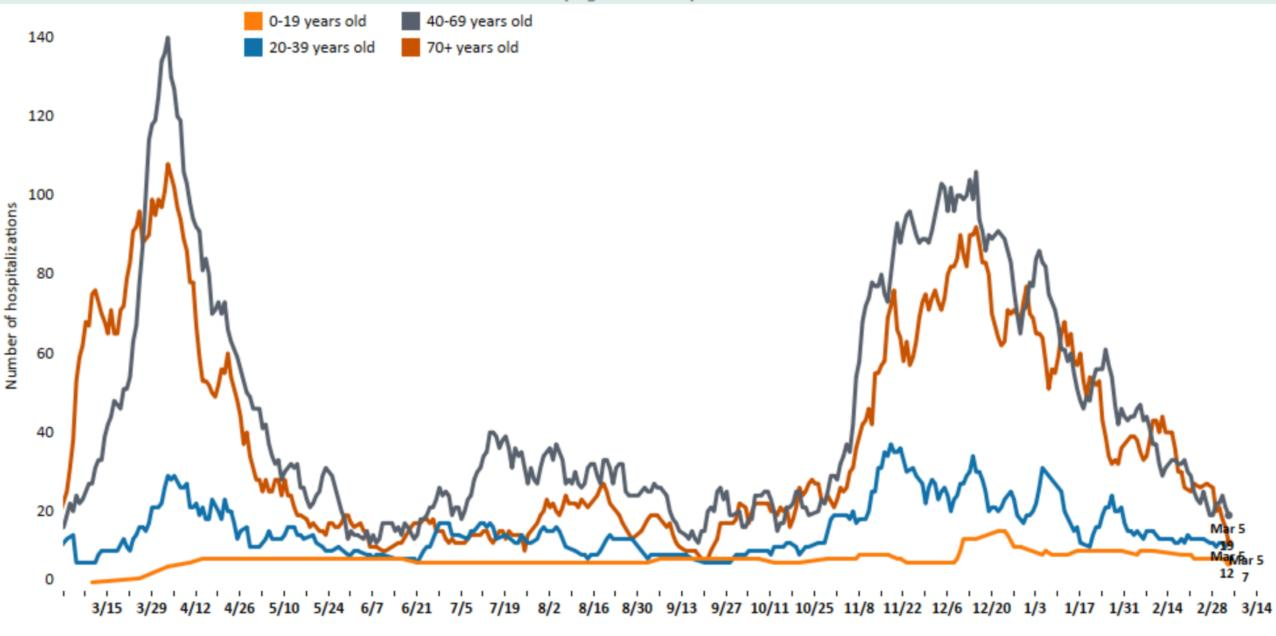




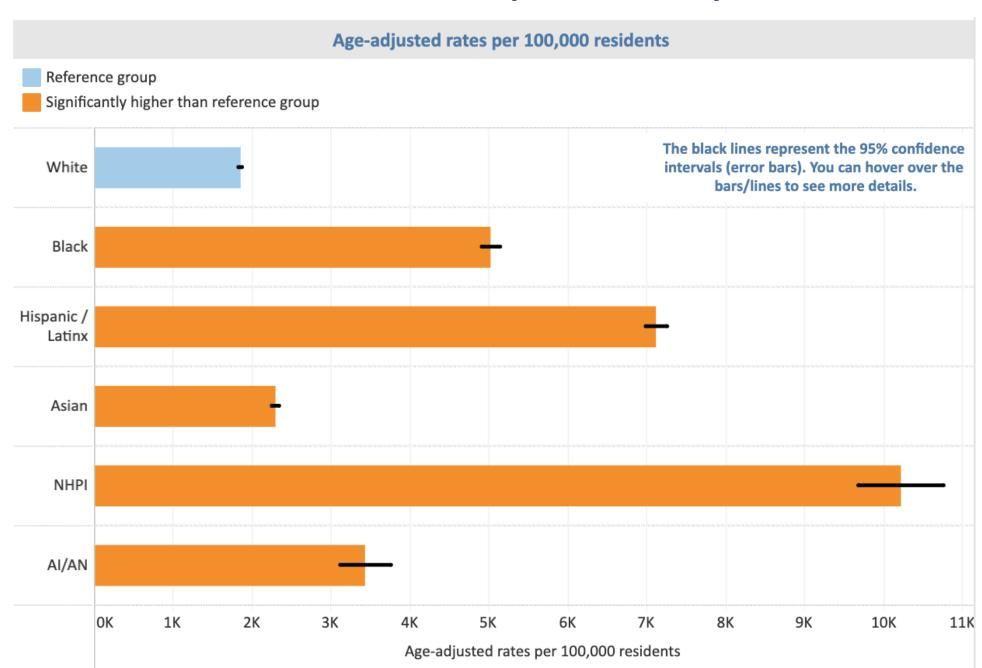




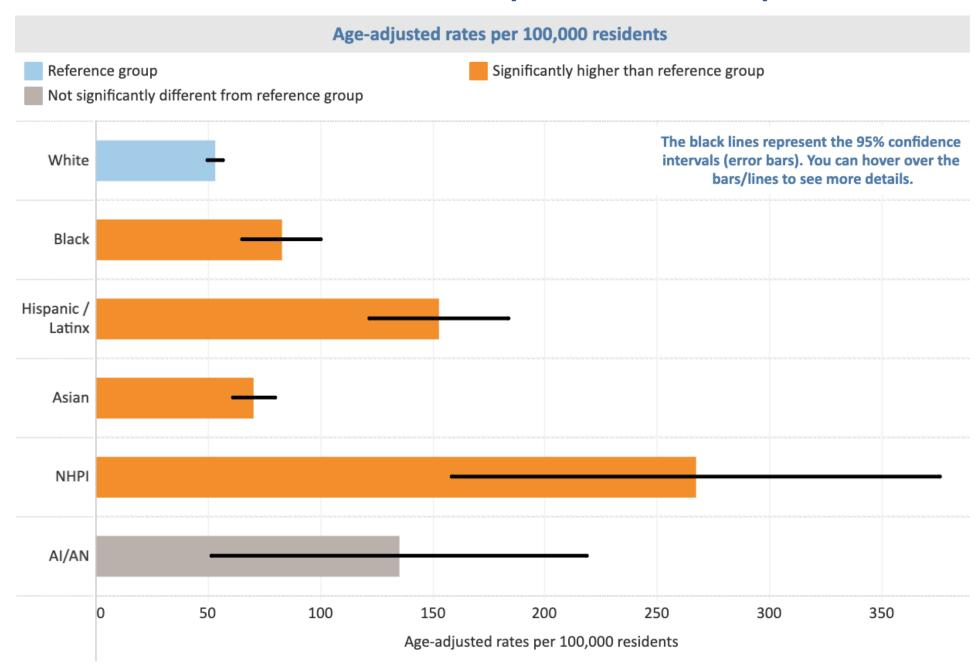
3-day lag for data completeness



COVID-19 Cases by Race, Ethnicity



COVID-19 Deaths by Race and Ethnicity



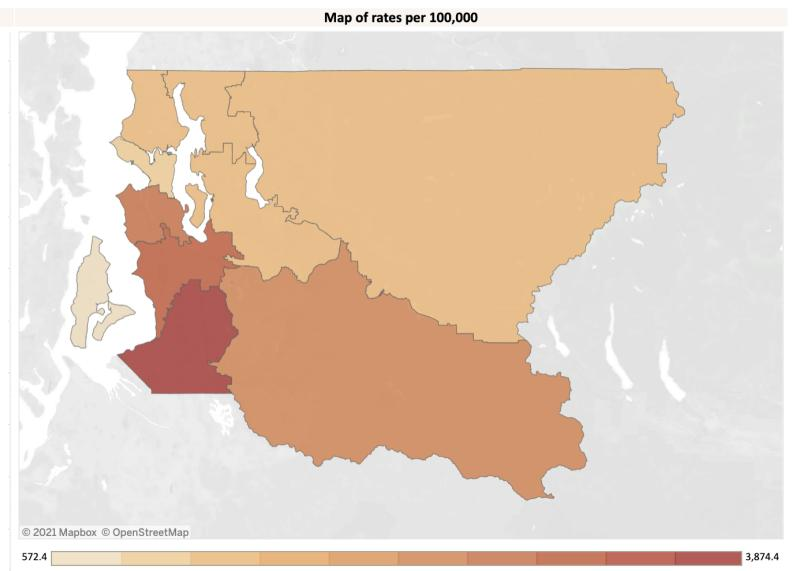
Summary of incidence, hospitalization and death rates

Select a rate per 100,000 Select age group:

Incidence

	Incidence =	Hospitalization Rate	Death Rate
Auburn, Kent, and Federal Way	3,874	1,088	267
Burien, Renton, Tukwila and S	3,025	779	193
W Seattle, S Seattle, Delridge and	2,606	663	177
South East King County	2,521	590	132
East King County	1,559	283	94
Kirkland, Redmond, Bothell, and	1,401	324	107
N Seattle and Shoreline	1,401	365	90
Bellevue, Issaquah and Mercer Island	1,319	286	72
Central Seattle	1,227	380	99
Vashon Island	572	44	44





Summary of incidence, hospitalization and death rates

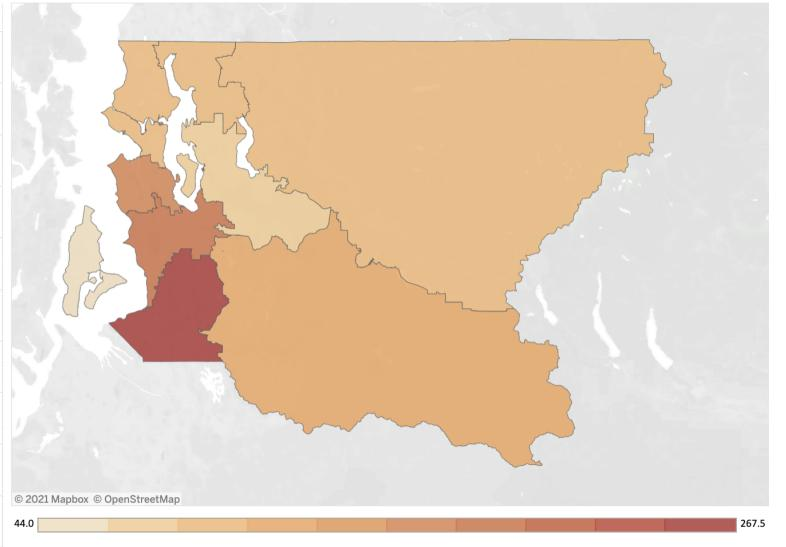
Select a rate per 100,0	000
☐ Incidence	
─ Hospitalization	○ 65 plus
Death	
	Non-LTCF 65+

Summary Table

	Incidence Rate	Hospitalization Rate	Death Rate 🗐
Auburn, Kent, and Federal Way	3,874	1,088	267
Burien, Renton, Tukwila and S	3,025	779	193
W Seattle, S Seattle, Delridge and	2,606	663	177
South East King County	2,521	590	132
Kirkland, Redmond, Bothell, and	1,401	324	107
Central Seattle	1,227	380	99
East King County	1,559	283	94
N Seattle and Shoreline	1,401	365	90
Bellevue, Issaquah and Mercer Island	1,319	286	72
Vashon Island	572	44	44


Map of rates per 100,000

Select age group:



Proportion of population with at least one dose:

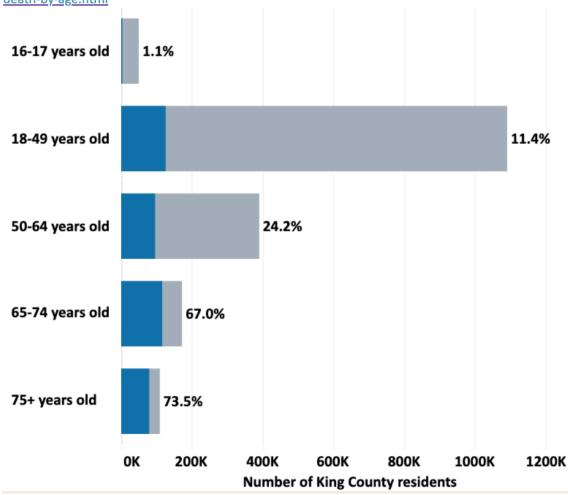
	65+ and ol 🗧
Vashon Island	105.1%
East King County	81.0%
N Seattle and Shoreline	73.2%
South East King County	70.9%
Kirkland, Redmond, Bothell, and Woodinville	66.9%
W Seattle, S Seattle, Delridge and Highline	66.4%
Bellevue, Issaquah and Mercer Island	64.2%
Burien, Renton, Tukwila and Seatac	63.2%
Central Seattle	62.8%
Auburn, Kent, and Federal Way	62.6%



Proportion of King County residents with at least 1 dose documented by age group:

Based on analysis from the Centers for Disease Control and Prevention (CDC), risk of hospitalizations and deaths increase with age. Adults ages 75 or older have 8-13 times higher risk of hospitalizations and 220-630 times higher risk of death compared to adults 18-29 years old. See complete report here:

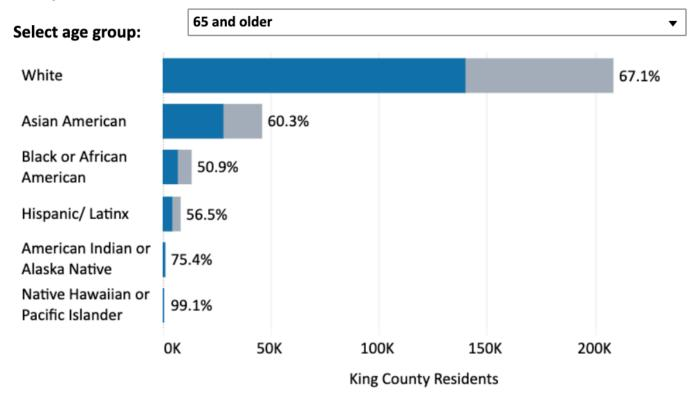
https://www.cdc.gov/coronavirus/2019-ncov/covid-data/investigations-discovery/hospitalization-death-by-age.html

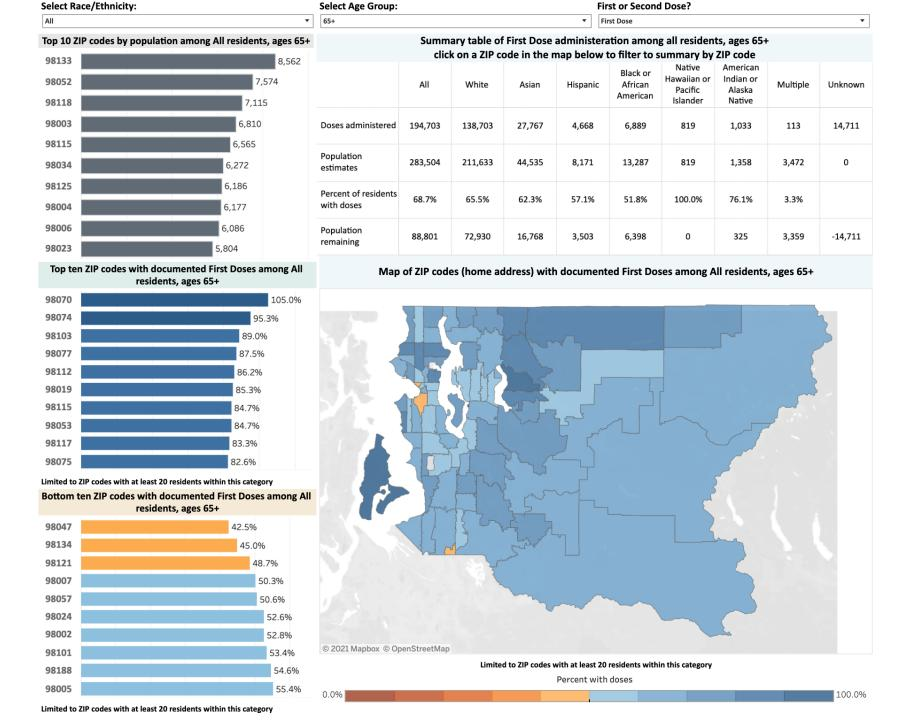


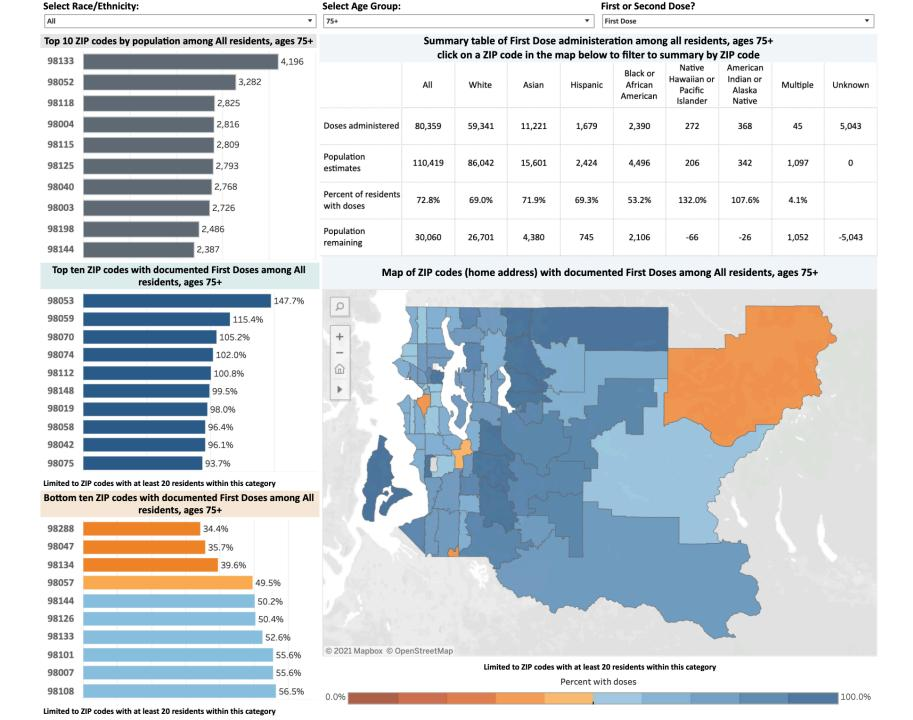
Proportion of King County residents with at least 1 dose documented by race/ethnicity:

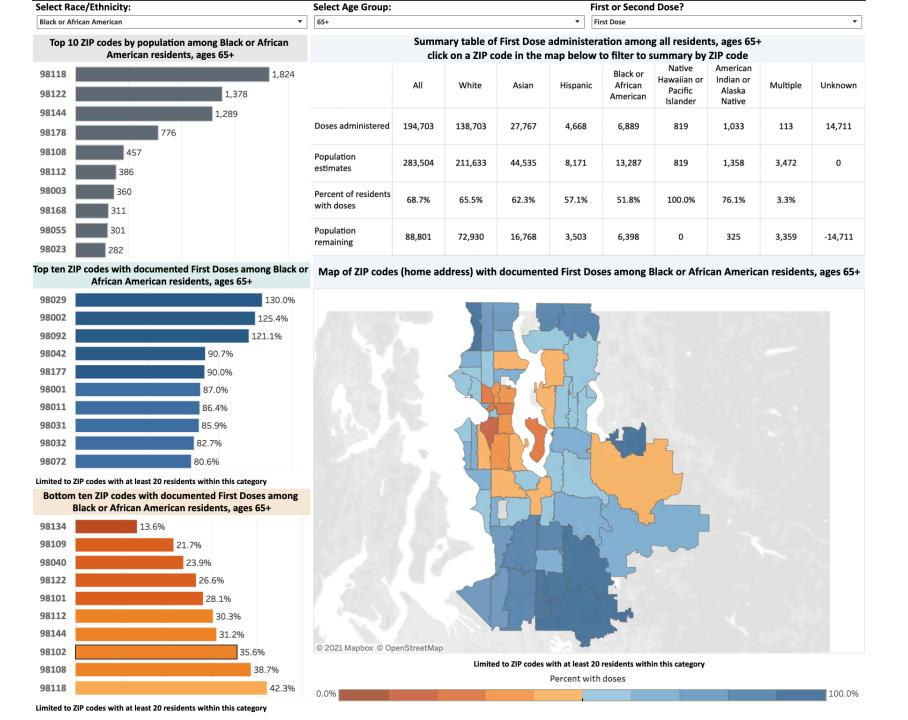
51,429 or **12.4%** of all residents with at least one documented dose are either classified a "Other" (n=32,259) or race/ethnicity data is not available (n=19,170).

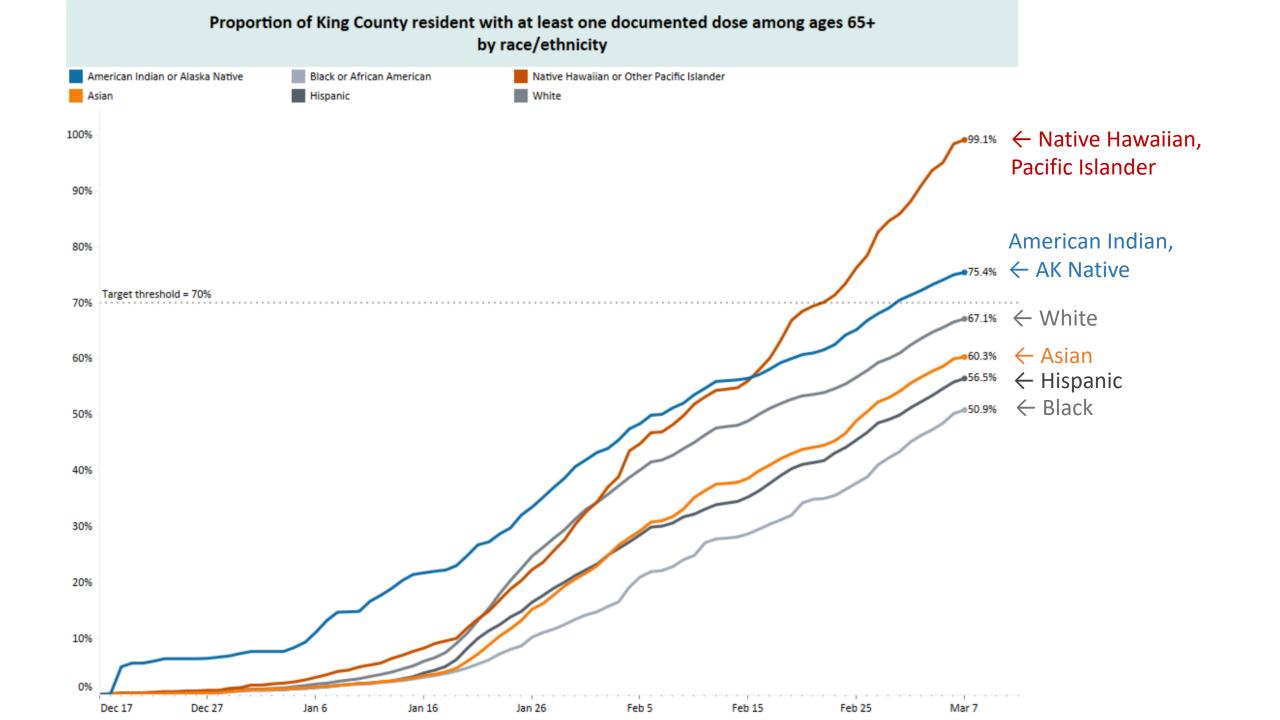
Charts below are limited to WA IIS records with race/ethnicity listed. Please use cautior in intrepreting as it is likely underestimated. PHSKC is working on improving data completeness over the next weeks.











A 8		TWO W	J K VEEK TH REE	Booster		Booster	Veek 5	Boos ter	Week	U V	w	Week 7		ooster	Week 8		Booster	Wes	ek 9	Boost	N.	Week 10	Boos	ter	Week 11	Boos	iter	Week 12	AT Boos	ter	AV AW Week	13 Week 1
County Pin King	Pizer 1A Pizer 1B Pizer 1B Organiza Site Nam Site Type	Modema Pfiz	er Modema	Pfizer 1A/B Pfizer	Pfizer Moden	Week 2 Pfizer	Moderna Weel		Pfizer M	odema Week 4 Pfizer	Week 3 Modema	Pfizer Mo	dema Week:	Week 4 Modema	Pfizer Mo	odema Wee	k 6 Week 5 er Modema	5 Pfizer	Modema	Week 7 V Pfizer M	Veek 6 lodema	zer Modema	Week 8 Plizer I	Week 7 Modema	Mizer Moder	ma Week 9 Plizer	Week 8 Modema	fizer Moder	10 Pfizer f	Week 9 Aodema	izer Modem	Ma (orders not yet findised-
King King King King	ier	100 3000 100 100						100 2000 100 100 100																								
Ong	TR	100 100 100						100 100 100																								
King King King King		100 3000 100 100						2000 100 100																								
King King King	r	100 100 3000 100						100 100 2000 100 100																								
King King King		100		3900				100		600 700			1000			3000					400			200							1170 90	100
King King King		100						100		600						3000			6000		700	6000)		60	00	6000	10	00	6000	100	
King King King		100 100	300				100	100		100	300			400										300			300					
King King King	900	100			1950	3900	100	100 100		1950			500				975	0	100	4875	2000	300 1950	2340	500	1170	2340	500	1170		400	3510	100
King King King	300	100 500	1000		56	0	100 100	100 500		1990	1000					500	100		100	46/5	200	200		300	5	00 00	300 200		00	600 500	30	100
King King King			300		20	0	100			100	300										100			100	1170						20	00
King King King King King	•	100 100	300	975	30	0	100	100 100		100 100	300	2925	500	100		100	100	975 2925			400			500			500			400 :	1170	
King King King		1000 700 3000 700	1500 2000 500		20 80 100 50	0	400 300 800 500	100 1000 700 3000 700		300 600 700	1500 2000 500	2925 2925	1000	500 5 2300 1000	975	100	100 400 600 1800	0 0 975 0	100	975	1000 2500 600 1	1950	3510 1170	1600 300 200 300	1170	2340 1170	200	1170 1170 1170 1170	1170 1170	100 500	1170 2340 2340 1170	
King King King		100 100										22											11/0		1170 1170	1170		1170 1170	1170		1170 1170	
King King King King		100 100 500	100 100 500		50	0		100 100 100 500			100 500			100							300			200			300					
King King King King		100 100 100	300 700		20 30	0	100 100	100 100 100			300 700			200			200	0			300 300 100 100	100		200 100			300 300	1170		100 400		400
King					50	0	100			100 100 100				100							100 200	100	,					3	00			400
King King King King		100 100	300		20	0	100	100 100		500	300			100 200			100 200	0			300 500 800			200 500	1170		100 100	1170	m	100	1170	
King King King	925	1200	1950 1700 300 1950	975	975	2925	1	950 4500 1200 950		100 975	1700 300	975	195	2200	975	1000	1000			3900	1800	1950	1170 1170		1170 1170		800	1170 4680	1170 2340		2340 50 1170	00
King King King King	950 950 975	4000 600	975 975 975	4875 4875 975	975	1950 1950 975	5000	4000 975 975 600	975 10725 1950	700	1500	975 1950 975		3000	1950 1950 975	7	1000 500 800 8800 975 1200	0 975 0		1950 3900 975	1400 500 400 1100		3510 2340	1500 800 1500	1170 1170	1170 2340 1170	500 500	1170	1170 1170		2340 1170 3510	
King King King	925	1200 100 100		975	10	2925		1200 100 100 100				975	97	5000		2	900 8800 975 1200 925 925 8200	975		975		1950	7020		1170	2340 1170		1170 12870	2340 3510		2340 2340	
King King King		100	200 100 300		10	0	100 100	100		100	200 100 300			100		500	100				800			100	1170		100		2340	1000		
King King King		100 1000 100	200		10 100 20	0	300 100	100 1000 100	1950		200			200	975	1	950 300 100	0 975		2925			2340		1170	2340		1170	1170		1170	
ong tong tong tong tong tong tong tong t			100 100 200		10	0	100			100 400	100 100 200		200	100		200	200		100		100 500 1000			300			100 300			100		
King King King			100				100			100 100 100 100	100		100 200 100 100			100 100 200			300		200 100 200			100 200 100 100			100			100	10	30
King King King			100		10	0				100	100		100			100	200	0 975			200 800 200			200 100 100 100			100				1170	
King King King	rider				10	0	500 100			100			100			100	600	0 975			200	200)	100		1170	100			200	Sr	.00
King King King							100			100		975	300	100		300	975 975 1100 100 100	975 0 975 0 975			200		1170	400		1170	100			100		
King King King										400 100 100 100		9/5					100	0 9/5	200		200 100 100 100 100		1170		1	00				200		100
King King King													100 100 100			100 100 100			100 100					100 100 100			200 100 100 100 100			100		
King King King King													100 100 100 100 100 100 100			100 100 100 100 100 100 100 100 100			100					100 100 100 100 100 100 100 100 100			100 100 100 100 100			100 100 100		
ong													100 100					975	100					100 100		1170	100 100	1170		100		
King King	_					_							100			100 100 100			100					100			100				1170	

Vaccine Access

- >70 unique provider organizations/healthcare systems have received COVID-19 vaccine doses
 - More than 163 COVID-19 provider locations have administered vaccine*
 - The number of providers that receive 1st & 2nd dose allocations varies by week
- Approximately 75 FPP pharmacy locations will receive vaccine next week
- A total of 407 King County **providers/organizations/healthcare systems** have registered as vaccine providers and will receive allocations as supplies increase
- Warning: Increasing eligibility without corresponding increase in supply beginning March 22nd

^{*} Does not include any off-site clinics; includes a small number of FPP sites