# METROCONNECTS

#### DEVELOPMENT PROGRAM

Regional Transit Committee
January 17, 2017


## Agenda

- Recap & What We Heard
- Policy Update Process
- Partnerships framework,
   objectives, high-level funding estimates, inventory results
- Next Steps



# Recap – Fall 2017

- Metro provided RTC:
  - Policy report, Matrix &Timeline
  - Regional ProjectSchedule (with added detail)



#### What We've Heard

- Need for more clarity around process for and prioritization of:
  - partnerships
  - service and capital projects
- More detail on bienniums beyond 2019-20
- More information on funding






## What We Can Provide Today

- More clarity on:
  - Overview of policy update process
  - Results of a partnerships inventory
- High-level funding estimates, as outlined in METRO CONNECTS
- More detail on 2021-2026 projects

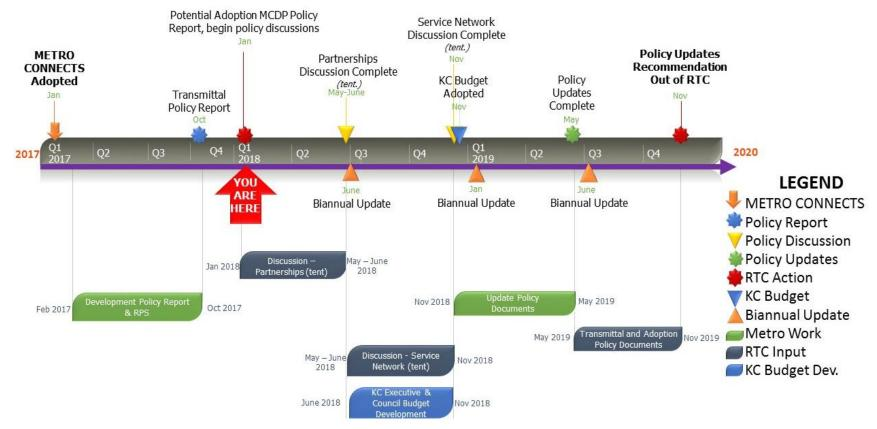


### Policy report overview

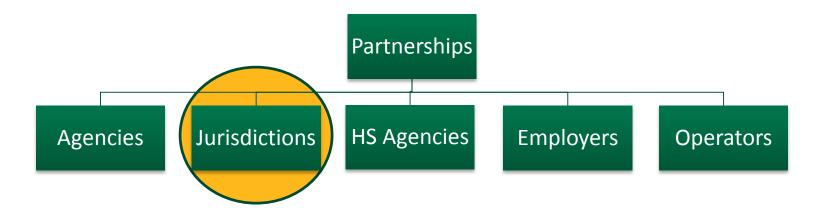
<b>Main Questions</b>	Policy Report Response
How do we implement METRO CONNECTS?	Distills current policy into five service principles and 2 capital priorities that guide the Regional Project Schedule to implement METRO CONNECTS
Do we have the policy we need to effectively implement METRO CONNECTS?	Discusses 14 work areas in METRO CONNECTS and aligns with existing policy
	Identifies 2 main policy needs to effectively implement METRO CONNECTS: -Partnerships, Service Network
How do we address those policy needs?	Identifies partnerships and service network as areas for policy updates and proposed schedule



#### Next Steps



### Many Types of Partnerships



#### Jurisdictional Partnerships - Framework

#### Jurisdictional partnerships are needed to:

- Achieve Metro priorities and implement METRO CONNECTS
- Leverage and integrate regional resources



### Jurisdictional Partnerships - Definition

Metro will partner with jurisdictions to build transit capital projects, make transit easier to use, improve our system's capacity, and address mobility needs of jurisdictions.

#### Jurisdictional partnerships require\*:

- 1) Commitment of resources (financial, in-kind, staff, right-of-way, or otherwise)
- 2) Mutual accountability for achieving goal of partnership

<sup>\*</sup>evolving definition

### Jurisdictional Partnerships - Objectives

#### Jurisdictions:

- understand what partnerships are needed and when
- know how to work with Metro

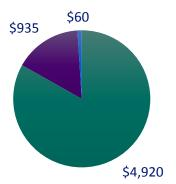
#### Metro:

- works proactively with jurisdictions to leverage resources and timing of projects and service
- retains regional approach to mobility, service planning and service provision
- understands needs of local jurisdictions
- METRO CONNECTS is implemented efficiently to communities to contain costs and stretch benefits

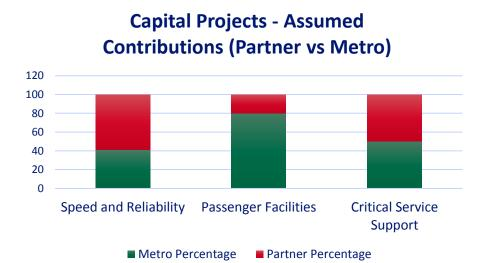
## Funding Estimates – Partnerships

# METRO CONNECTS assumed \$3.14B (value, not cash) from partners for capital by 2040 (28% of \$11B need projections)

Partner Contributions for Capital Investments by Type of Investments (M)







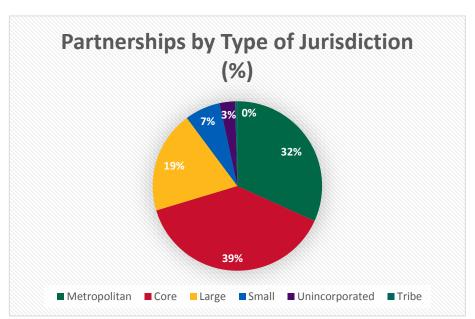
#### Jurisdictional Partnerships – Inventory

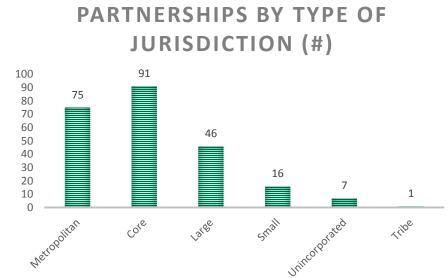
- Approximately 236 partnerships are in place between 50 cities/unincorporated areas of King County and Metro (#, not \$ value)
- Grouped the 50 jurisdictions using PSRC designations
  - Metropolitan (2 jurisdictions)
  - Core (9 jurisdictions)
  - Large (9 jurisdictions)
  - Small (19 jurisdictions)
  - Tribe (2 jurisdictions)
  - Unincorporated (9 jurisdictions)

## Types of Jurisdictional Partnerships

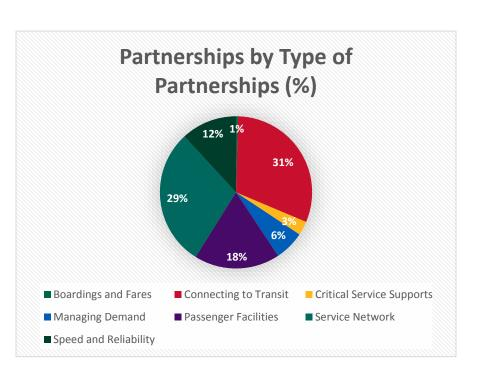
Туре	Example
Boardings & Fares	3 <sup>rd</sup> Ave Improvements (Seattle)
Connecting to Transit	Park-and-ride access improvements (Shoreline)
<b>Critical Service Supports</b>	Eastgate battery charging stations (Bellevue)
<b>Managing Demand</b>	In Motion marketing campaign (Kent)
Passenger Facilities	East Link station integration (Mercer Island)
Service Network	Snoqualmie Valley Shuttle (Snoqualmie Tribe)
Speed & Reliability	Route 120 corridor improvements – H Line (Burien)

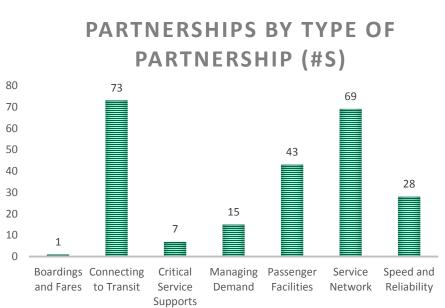
### Metro partners throughout King County...





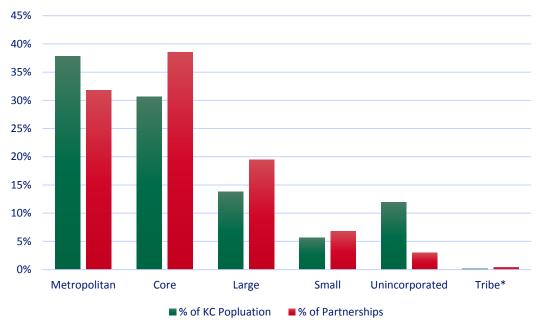
#### On a wide variety of projects





### Not only with the most populated cities

#### **Jurisdictional Partnerships vs. Population**



\*Only includes population data for Muckleshoot Tribe (census data unavailable for Snoqualmie Tribe)

Tribe\*

Unincorporated

#### Or areas with the highest percentage of jobs.



Large

■ % of Jobs in KC

Small

■ % of Partnerships

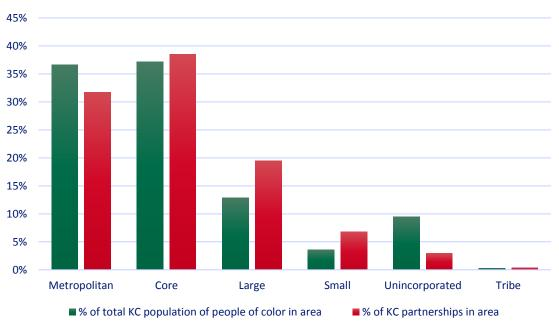
\*Jobs data unavailable

Metropolitan

Core

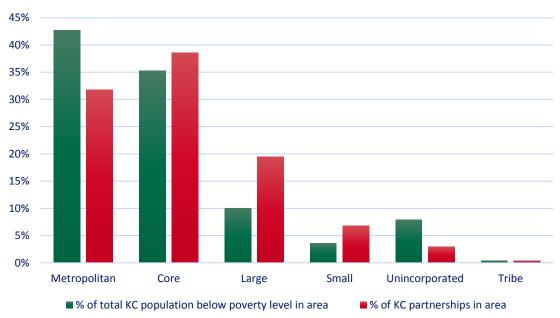
#### We could do more to serve people of color

### Percentage of KC Partnerships vs. Percentage of Total KC Population of People of Color



#### And low-income communities.

### Percentage of KC Partnerships vs. Percentage of KC Population below Poverty Level



### Jurisdictional Partnerships - Next Steps

# Now that we better understand current partnerships and processes, we can act!

#### Metro is developing:

- Our needs
- Partnership process (implementation)
- Strategy for smaller cities, unincorporated areas, people of color, and low-income communities
- Prioritization process

In the meantime, Metro will continue working with cities as we do today.



#### Other Next Steps

#### 1. Planning & Funding Estimates:

- Continue determining and prioritizing capital, speed and reliability projects
- Discuss at staff-level with Technical Advisory Committee (TAC)
- Determine Metro's portion of funded projects and make progress on estimates of funding needs through biennial budget process

#### 2. Service Network Policy Update:

- Discuss process with RTC
- Develop policy alternatives

